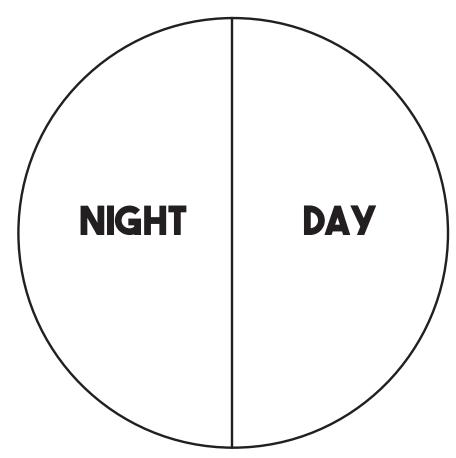



On Day 1, God made the night and day. Color the night black. Color the day yellow.



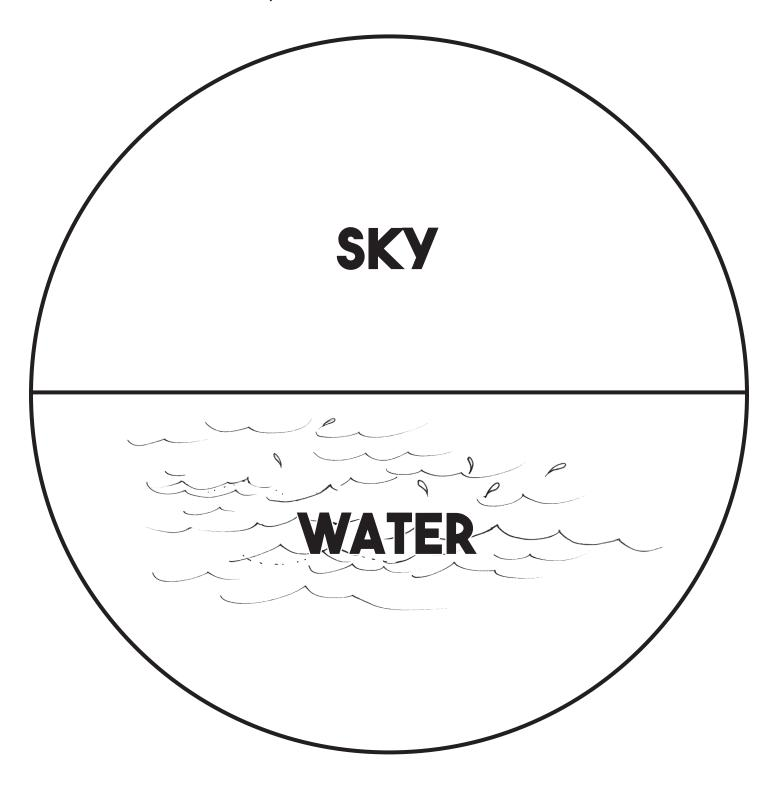
God made the light on Day 1. Circle the images below that provide light.



Copyright © Pioneer Clubs 2021.




On Day 2, God separated the water and the sky. Color the water dark blue. Color the sky light blue. Glue cotton balls to the sky for clouds.






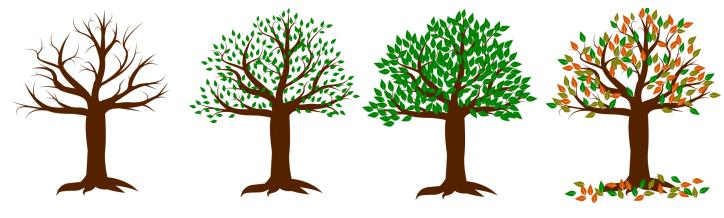
On Day 3, God made land and plants. Circle the object in each row that is not like the others.



On Day 4, God made the sun, moon, and stars. Trace the lines for the stars. Color the sun and stars yellow. Color the moon and clouds off-white. Color the daytime sky light blue. Color the nightime sky dark blue or black.




God also made the seasons! Trace the letters to spell each season. Circle your favorite season.




WINTER SPRING SUMMER FALL



On Day 5, God made fish and birds. Cut out the pictures of the sea creatures and birds on this page. On the next page, glue each animal where it lives—in the sea or the sky.






Copyright © Pioneer Clubs 2021.




On Day 6, God made animals. Draw lines to match each parent to it's child.





On Day 6, God made people in His image. You were made in God's image! Color the face below according to what you look like. What color are your eyes? What color is your hair?





God gave people the responsibility to take care of His creation. Draw a circle around the pictures that show how kids can take care of creation. Draw an X over the pictures that are not.

